A look into 2D performance

Discussion about the current architecture

Martin Peres (Intel OTC, Finland)

Agenda

- Introduction
- Users of X-server's 2D acceleration framework
- Evaluation of the performance
- Future for toolkits
- Discussion

Introduction

- The X11 protocol provides rendering primitives
- The primitives are rendered on the X-Server
- When GPU appeared, these primitives got accelerated
- The XRender extension extended this set of primitives

Users of the X11 2D primitives

Toolkits:

- Xt: Used by Motif and other ancient toolkits
 - All the rendering is done by the X Server
- Gtk: Base of the Gnome Desktop Environment
 - Uses Cairo for all the rendering (X11 and XRender)
 - Cairo then uses the X Server for rendering
- Qt: Base of the KDE desktop environment
 - Uses XRender for AA-text and cursor alpha blending
 - Uses the GPU or the CPU for all the other cases

Applications:

- Plenty of X demos and other legacy apps (xeyes, ...)
- Applications should never use the X11 API directly

Performance evaluation

- Performance evaluated on:
 - Intel platform (Haswell GT2) on Arch Linux
 - X-Server and Intel DDX from git (September 15th)
 - Mesa from git (September 14th)
 - Power is read through RAPL (verified with a meter)

Benchmarks:

- <u>Cairo demos</u>: various demos, fixed execution time
- <u>Cairo traces</u>: traces of actual 2D applications (fixed workload)

Performance: Cairo demos

xf86-video-intel:

Demo name	Performance ratio (XLib/CPU)	FPS/W ratio (XLib/CPU)
x11:cairo:demo:fish	32.6	15.1
x11:cairo:demo:chart	3.05	1.12
x11:cairo:demo:tiger	1.51	0.73

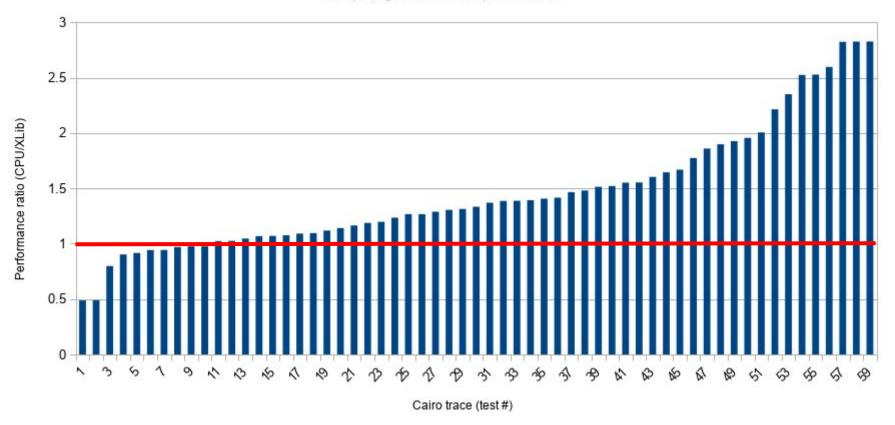
xf86-video-modesetting:

Demo name	Performance ratio (XLib/CPU)	FPS/W ratio (XLib/CPU)
x11:cairo:demo:fish	31.8	14.9
x11:cairo:demo:chart	1.24	0.69
x11:cairo:demo:tiger	1.16	0.90

Performance: Cairo traces

xf86-video-intel: Perf Min/Avg/Max: -50/+44/+182%

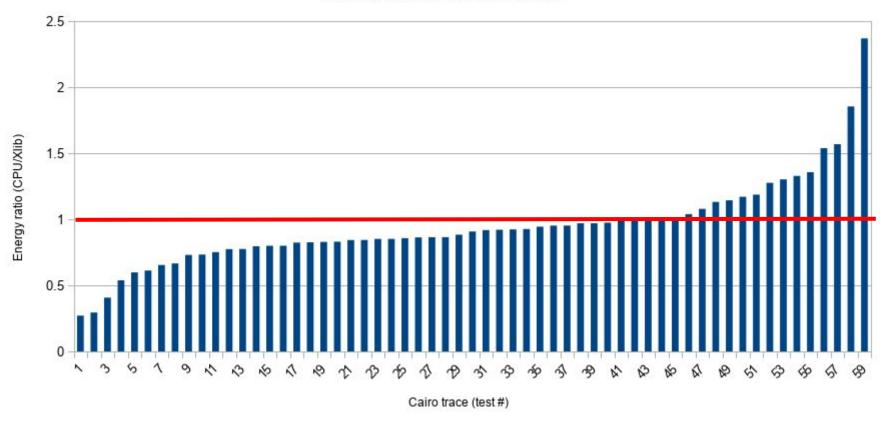
2D performance of cairo traces (intel)



Energy efficiency: Cairo traces

xf86-video-intel: Efficiency Min/Avg/Max: -73/-5/+137%

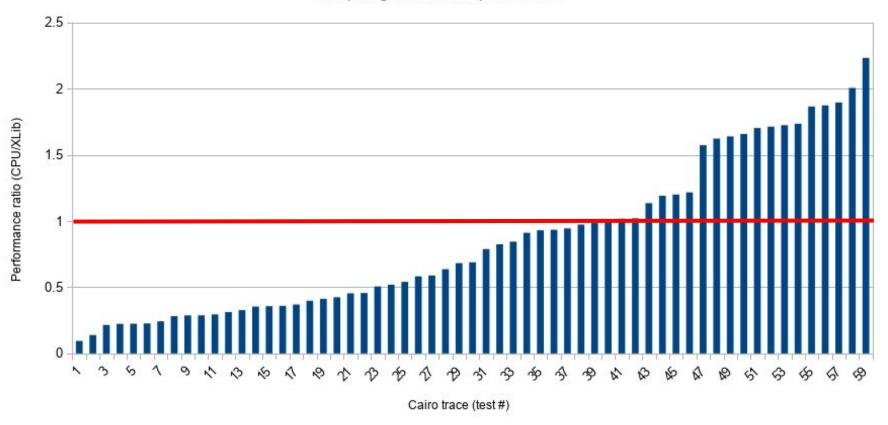
2D performance on cairo traces (intel)



Performance: Cairo traces

Modesetting: Perf Min/Avg/Max: -90/-26/+123%

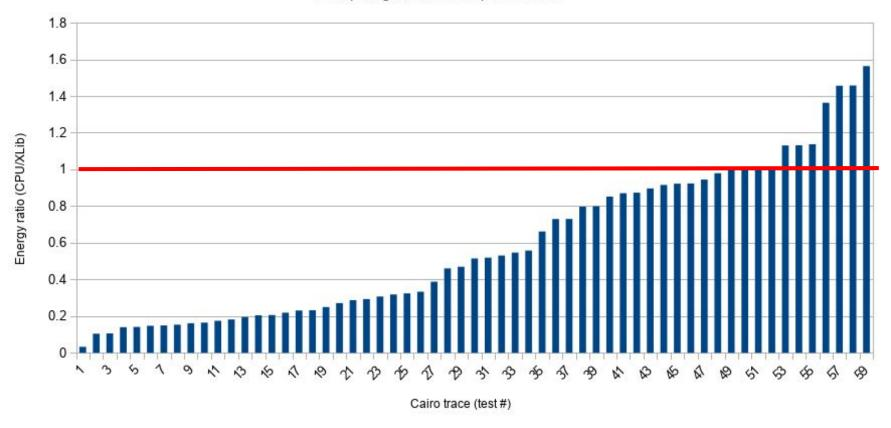
2D performance of cairo traces (modesetting)



Energy efficiency: Cairo traces

Modesetting: Energy Min/Avg/Max: -97/-43/+56%

Energy usage of cairo traces (modesetting)



Future for toolkits

- X-server is not always present anymore (Wayland, KMS)
 - Toolkits should not depend on X11 for rendering
- Qt already mostly moved away from 2D accel using X11
 - They invested in their own CPU/GPU renderer
- GTK is replacing Cairo with GTK Scene Kit (GSK)
 - GSK: Scene graph + GPU rendering

Discussion

- Rendering 2D on X is
 - barely faster than CPU rendering, unless compositing
 - using more energy than using the CPU
 - not going to work for Wayland or KMS-only apps
 - not supporting 3D transformations
- Toolkits are moving away from relying on X for rendering
 - Qt has its own CPU renderer and GPU acceleration
 - GTK is moving to <u>GSK</u>
- Should we tell applications to use client-side rendering?
 - CPU: Cairo, Qt
 - GPU: SKIA, Fast-UI-Draw